



## **Content**

Introduction	2
Cyber Security Tips	3
Cellular Network and their icons	4
Set Up Wireless@SGx Account with Cellular Network	5
Set Up Wireless@SGx Account without Cellular Network	9



#### Introduction

It is meant for everyone with or without any digital experience but is interested in finding out more about essential digital skills for daily living.

The essential skills are grouped into 5 competency areas as shown in the diagram.

## Learning outcome of Set up & Use Smart Devices competency:

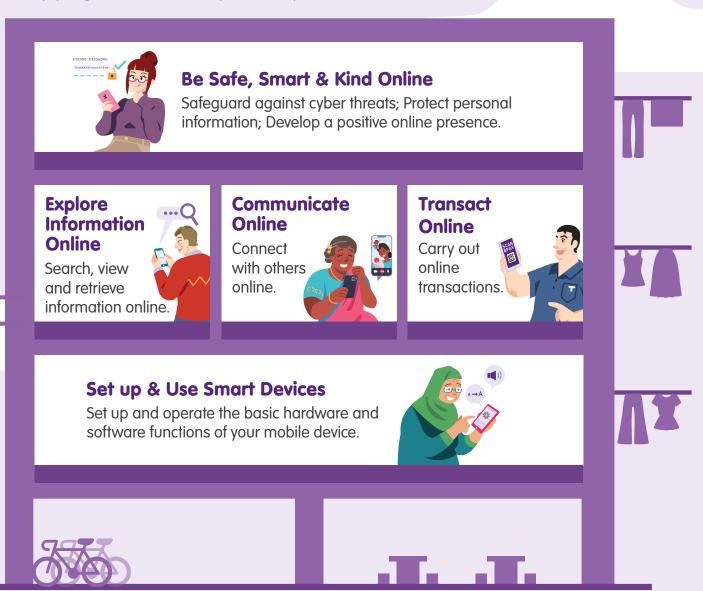
- Register for public Wi-Fi.
- Know the vulnerabilities and risks associated with the Internet.

The following guide is based on common software icons and mobile device settings. Please note that certain features may differ across different mobile devices and models.

The Digital Skills for Life (DSL) Guide is a series of booklets which comprise of:

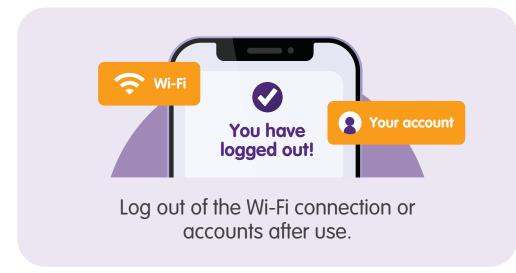
- step-by-step instructions and
- quick tips

to help you get online confidently and safely.




## **Cyber Security Tips**

To stay safe while using Wi-Fi, please keep to the following:









#### **Cellular Network and their icons**

Networks

The different networks from your telco carrier.

3G / 4G / 5G

Cellular network signal strength.

•11

2 Connected to Wi-Fi

Mobile device is connected to the internet over Wi-Fi.



3 Status Bar Location





## Set-up Wireless@SGx Account with Cellular Network

For Android mobile device with local SIM cards.

Scan the QR code



Go to https://go.gov.sg/wsgx or scan the QR code.

2 Tap Learn More

#### Set up for devices with local SIM Cards

Connecting to Wireless@SG has never been easier. Choose the setup applicable to you.

# Android devices with local SIM cards

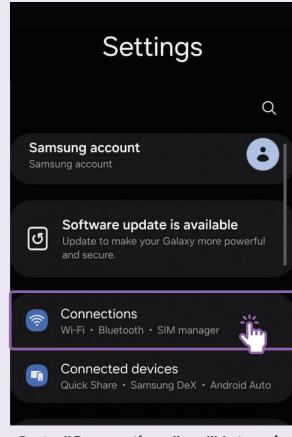
Click button to set up Wireless@SGx Wi-Fi profile for Android devices with local SIM card.

Learn More 🗹 📜

Read the Terms and **Conditions** and **Privacy Policy** Terms and Conditions of Use for Wireless@SGx **Profile Setup Portal** General 1. We thank you for visiting https://eservice.imda.gov.sg/WirelessS Gx ("this Site"). Your access and use of this Site constitutes your acceptance and agreement to be bound by these terms and conditions of use ("Terms of Use"). If you do not consent to be bound by these Terms of Use, please discontinue your access and do not use this Site. 2. In case of any violation of these Decline Accept

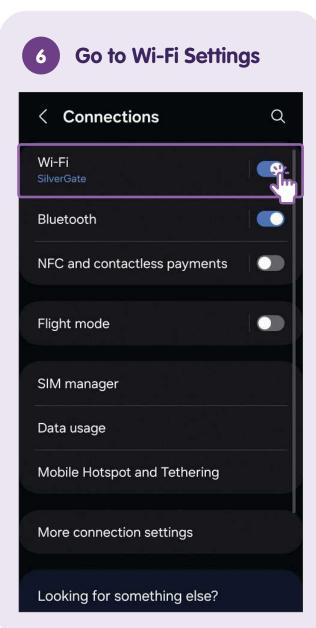
**Go to Settings** Search 000 Play Store Store Contacts Calendar Calculator OX 00 Gaming Hub

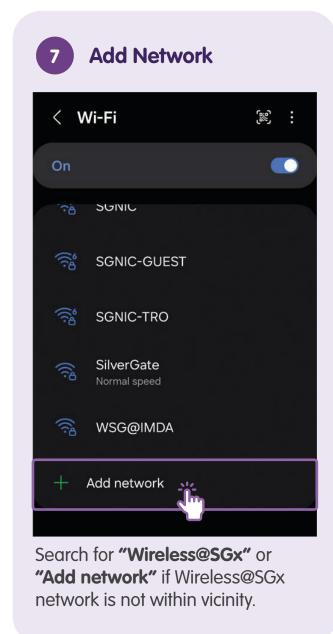


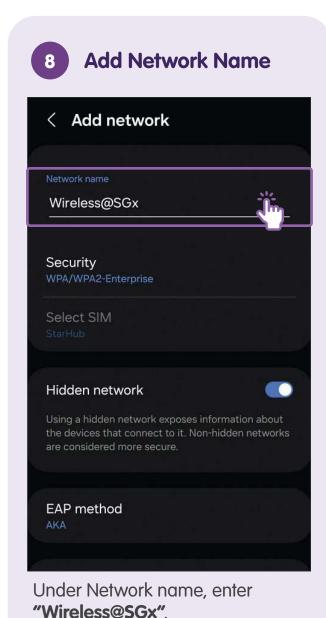


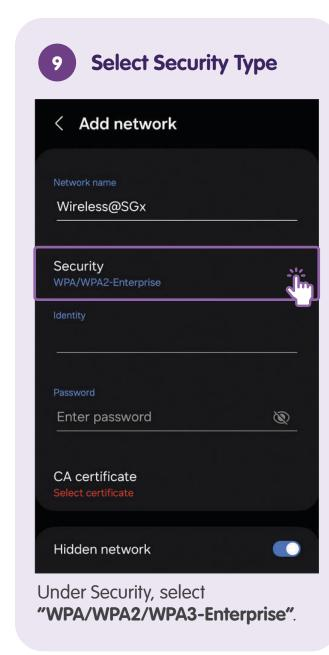
Go to "Connections" or "Network & Internet".

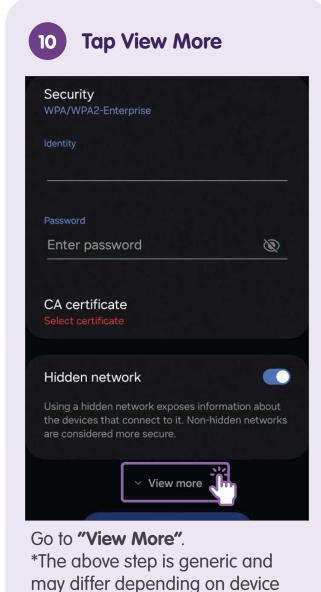
\*The above step is generic and may differ depending on device model used.





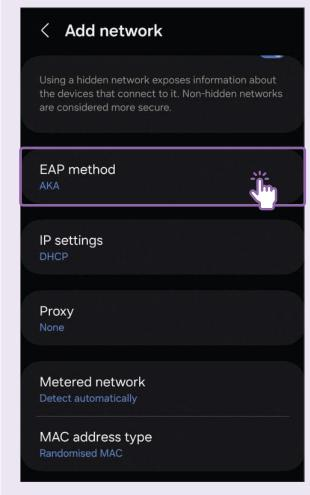






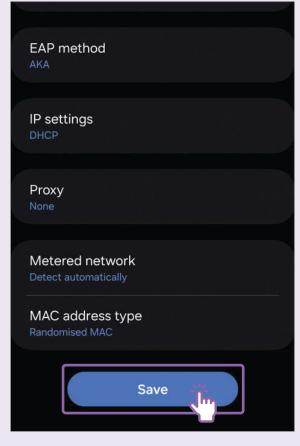
model used.

## Select EAP Method

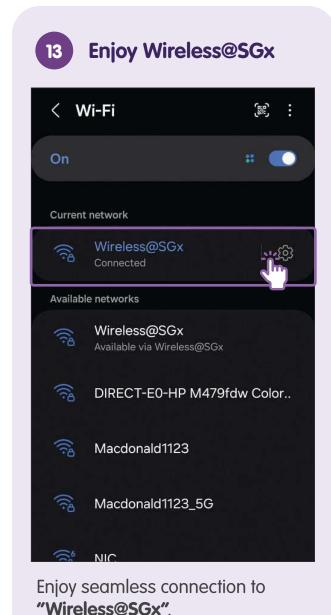


Under EAP method, select "AKA".





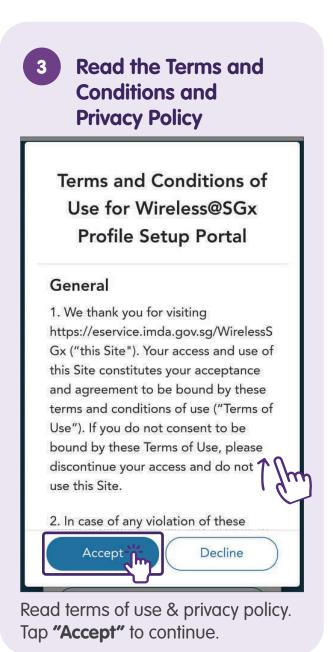
Tap "Save" or "Connect" to connect to Wireless@SGx network.
\*Steps to access saved Wi-Fi networks can vary by phones.



## Set-up Wireless@SGx Account without Cellular Network

For Android mobile device without local SIM cards.



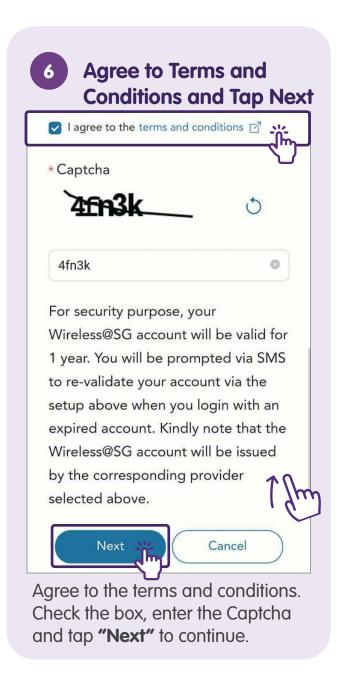




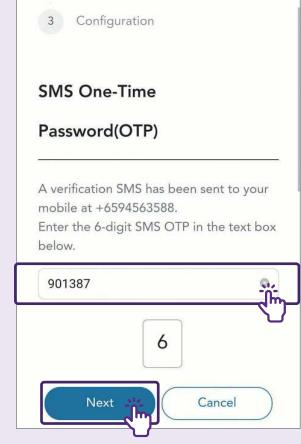
## 5 Key in Personal Details



Select your birthdate and key in your mobile number.

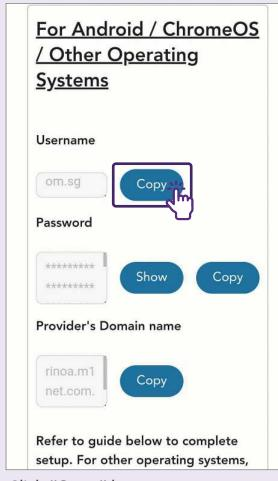




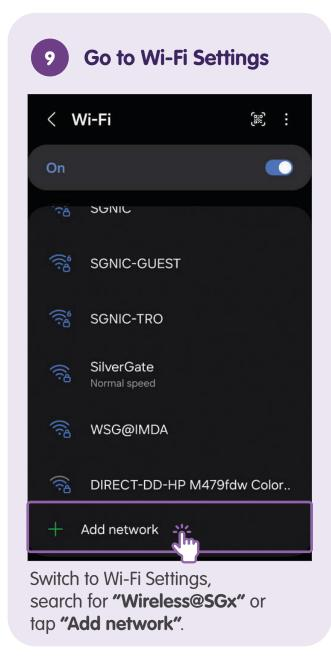


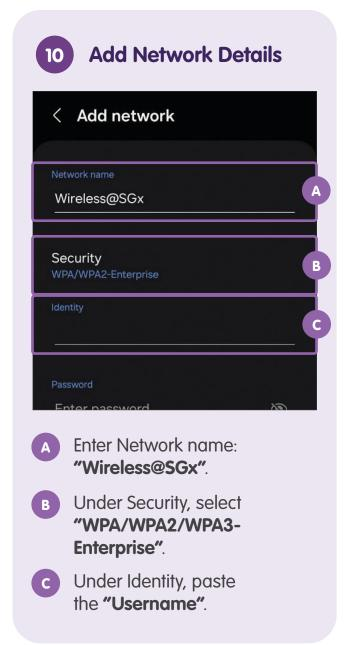
Receive an SMS One-Time
Password (OTP) on the mobile
number you provided. Key that in
and click "Next".





Click **"Copy"** button to copy Username.





## 11 Copy Password

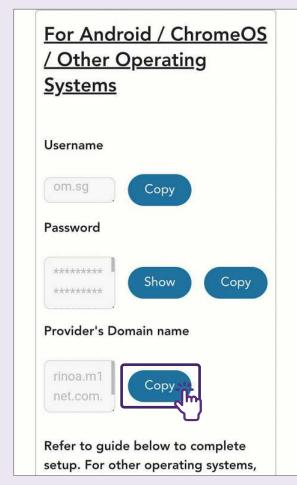


Click **"Copy"** button to copy Password.

**Add Password and CA Certificate** Wireless@SGx Security WPA/WPA2-Enterprise Enter password 0 CA certificate Use system certificates Under Password, paste the "Password". Under CA certificate, select

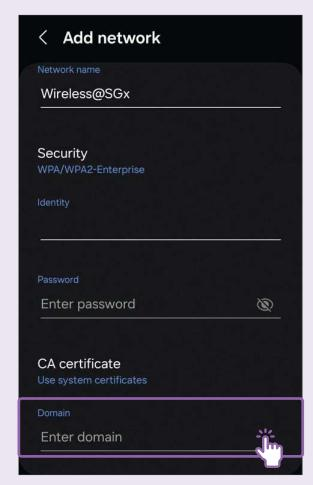
"Use system certificates".

Copy Provider's Domain
Name

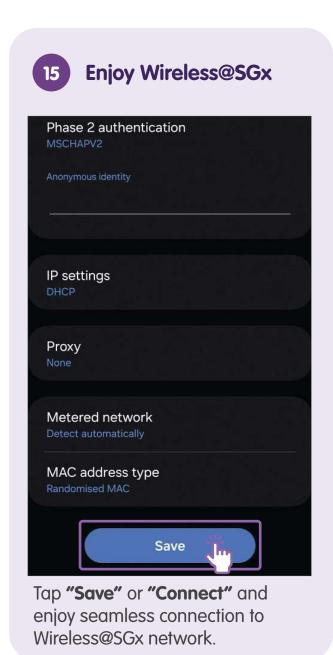


Click "Copy" button to copy the provider's domain name.

# 14 Enter Domain



Under Domain, paste the provider's domain's name.



## **Notes**

For more information and to find your nearest SG Digital community hubs:

**IMDA Contact Centre** 

Hotline: +65 6377 3800 Email: info@imda.gov.sg Website: digitalforlife.gov.sg

© 2024 Info-communications Media Development Authority. All rights reserved.

No part of this resource may be used or copied without explicit consent from IMDA.

Materials used in connection with this guide may also be subject to copyright protection.

These are not limited to: documents, slides, images, audio, and video. Unauthorized retention, duplication, distribution, or modification of copyrighted materials is strictly prohibited.

These resources take reference from Wireless@SG for Consumers - Infocomm Media Development Authority. (n.d.). Infocomm Media Development Authority.