



In collaboration with:



Content

Introduction	2	
Cyber Security Tips	3	
About Video Conferencing	4	
Common Features across Different Video Conferencing Apps	5	
Common Steps to Use a Video Conferencing App	7	
Sign up for a Zoom Account	13	
Manage Settings	16	
Sign in to Join a Meeting	17	
		_

Adjust Video Background and Effects	19
Interactions during the Meeting	20
Chat with Individual and Group Participants during the Meeting	21
Share Attachment in the Chat	22
Share Screen	24
End the Meeting	26



Introduction

It is meant for everyone with or without any digital experience but is interested in finding out more about essential digital skills for daily living.

The essential skills are grouped into 5 competency areas as shown in the diagram.

Learning outcome of Communicate Online competency:

Able to initiate communication with my contacts or organization using different modes of digital communication.

To help you acquire the learning outcomes, this guidebook uses different video conferencing platforms as examples to demonstrate the common steps to communicate with others.

The following guide is based on common software icons and mobile device settings. Please note that certain features may differ across different mobile devices and models.

The Digital Skills for Life (DSL) guide is a series of booklets which comprise of:

- step-by-step instructions and
- quick tips

to help you get online confidently and safely.



Be Safe, Smart & Kind Online

Safeguard against cyber threats; Protect personal information; Develop a positive online presence.



Information Online

Search, view ... O and retrieve information online.

Communicate **Online**

Connect with others online.



Transact Online

Carry out online transactions.



Set up & Use Smart Devices

Set up and operate the basic hardware and software functions of your mobile device.







Cyber Security Tips

To stay safe while using video conferencing apps, please keep to the following:




Do not open or download any unverified links or attachments from unknown sources in the chat function.



password (OTP) with anyone.



Check for updates and **update your app promptly** to protect your devices from known security vulnerabilities.



About Video Conferencing

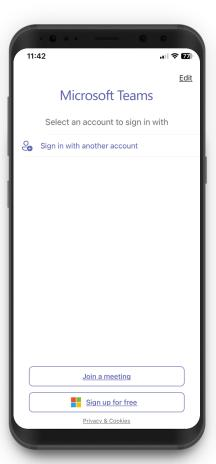
Video conferencing apps such as Zoom, Google Meet, Skype and MS Teams allow face-to-face online meetings for two or more people in real time over the Internet without the need to be physically present.

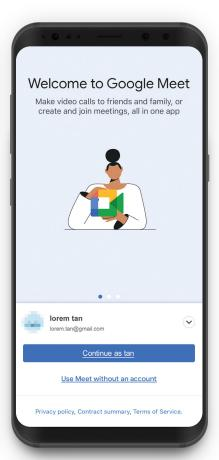
Pre-requisites to learning the app

Learner must:

- Have a mobile device with a working camera.
- Have a mobile device connected to cellular network or Wi-Fi.
- Know how to download an app.
- Have an active email account.





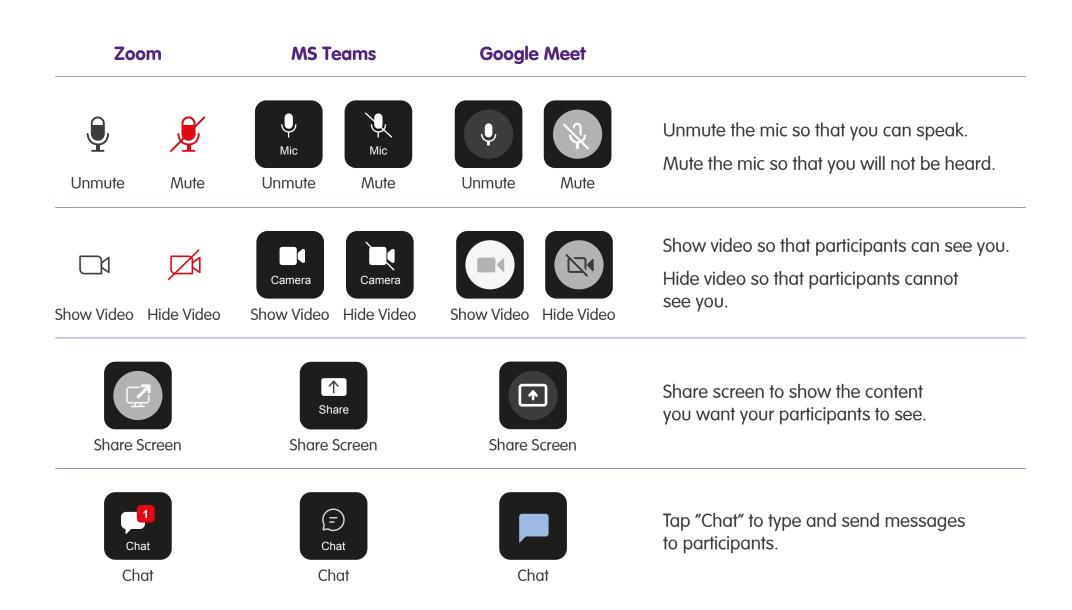


Zoom

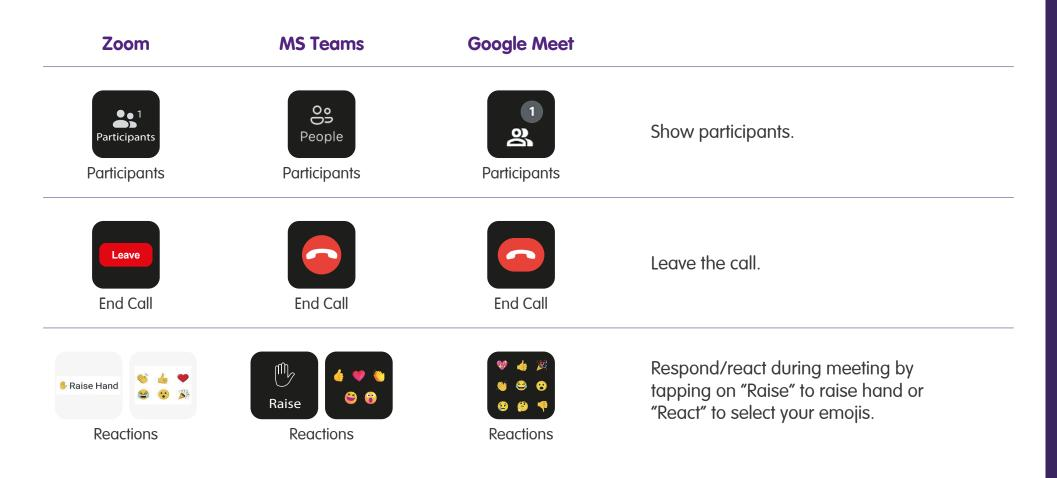
MS Teams

Google Meet

Common Features across Different Video Conferencing Apps



Common Features across Different Video Conferencing Apps



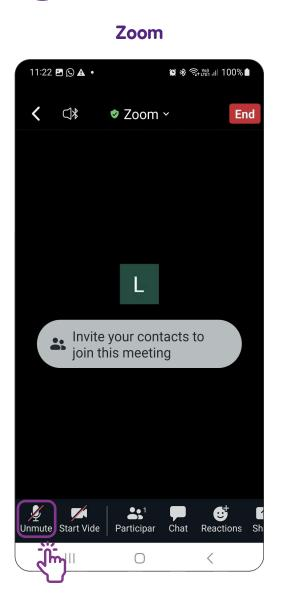
0

Join a meeting by entering meeting invite details or tap on meeting link, then tap "Join".

Zoom Join a Meeting 852 3228 2460 Join with a personal link name Jerry Join If you received an invitation link, tap or link to join the meeting **JOIN OPTIONS** Don't Connect To Audio Turn Off My Video

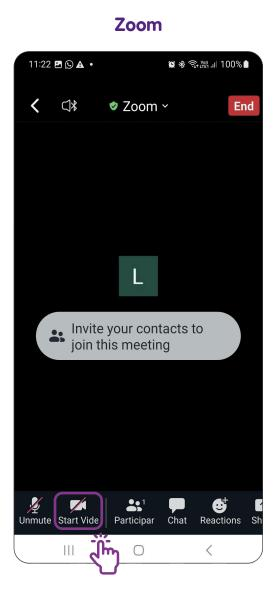


In the meeting, you can tap to "Mute" if you do not wish to be heard or "Unmute" if you wish to speak.





In the meeting, you can tap to "Start Video" if you want other participants to see you or hide video if you do not wish to be seen by other participants.



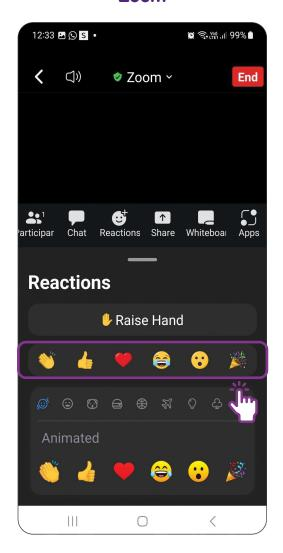
Google Meet



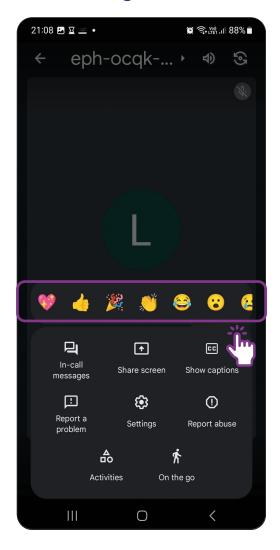


In the meeting, you can give a reaction by selecting appropriate emojis.



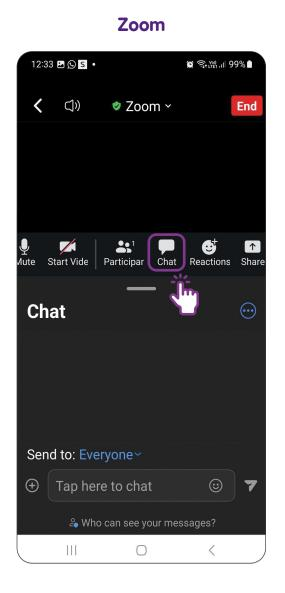


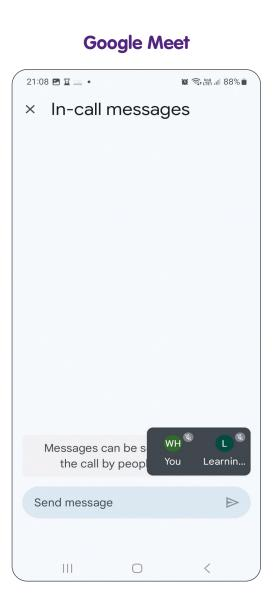
Google Meet



5

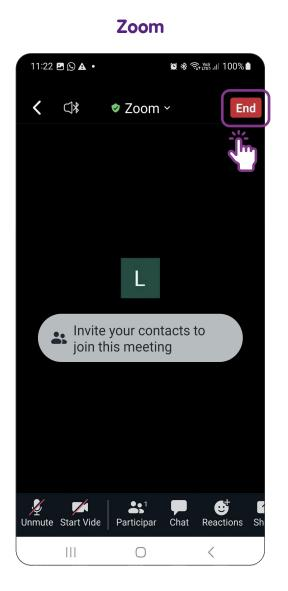
You can chat with "Everyone" or a particular participant by using the chat function.



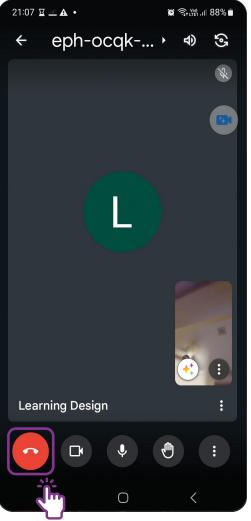


6

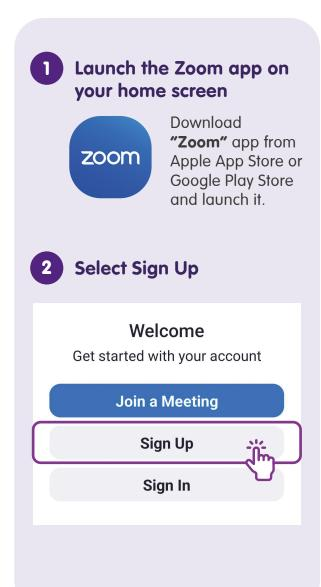
Tap "End" or "Leave" if you wish to leave the call.

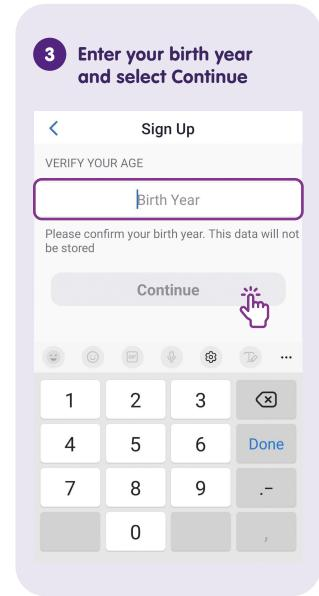


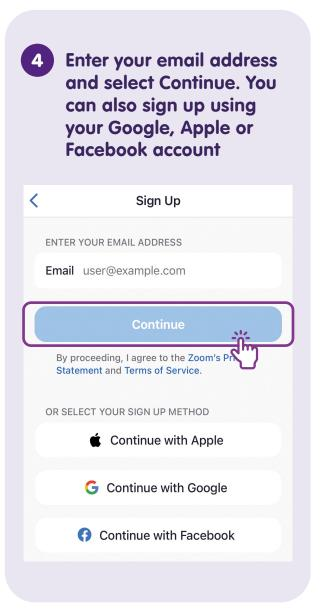
Google Meet



Sign up for a Zoom Account

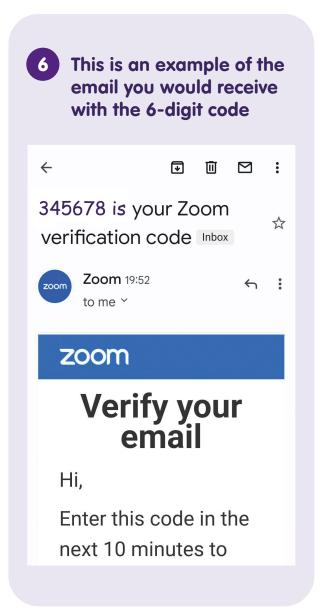


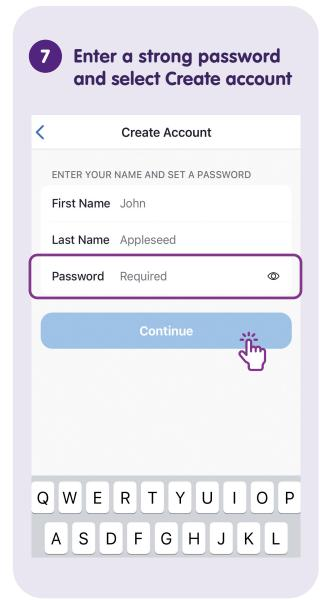




Sign up for a Zoom Account

Key in the 6-digit code from the email sent to your email address Verification < Check your email for a ... Please enter the verification code sent to your email address loremipsum@gmail.com 09:45 Did not get the code? Resend Code 3 2 $\langle x \rangle$ 4 5 6 Go





Sign up for a Zoom Account

Personalise your profile now or select Not Now to skip

Personalize your profile

Your profile picture and display name will be shown to others on Zoom—during meetings, in team chat, and on your profile.



Upload image (optional)

DISPLAY NAME

Learning Design IMDA

Enter a name (e.g. your first name, last name, or nickname)

Continue

Not Now

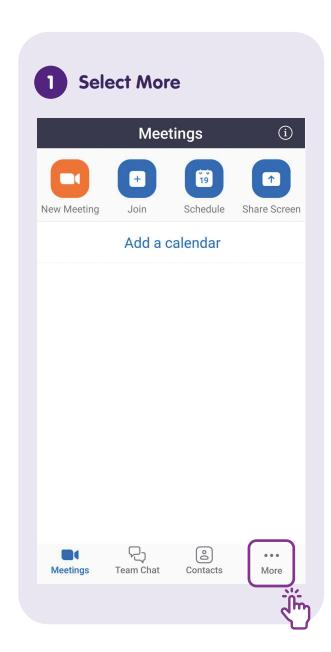


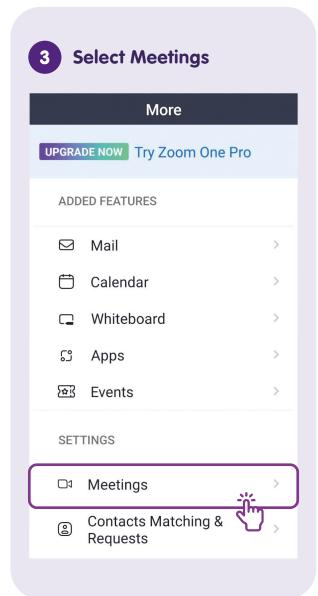
×

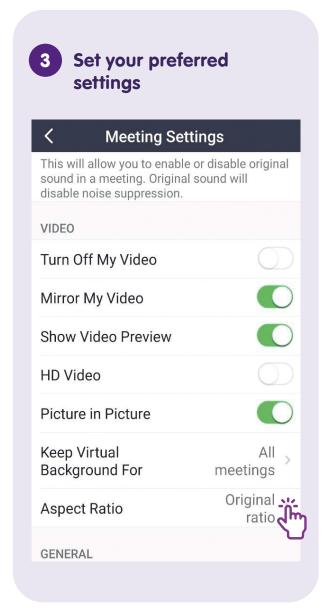
Select Check It Out to trial the chargeable app or select Not Now to skip **Try Zoom One Pro for free** Enjoy unlimited meetings, cloud recording, access productivity apps and more with Zoom One Pro. Try it free today! **Check It Out Not Now**

Account setup is complete. Select Get started to start using Zoom You're ready to go! Welcome to Zoom—one app for team chat, phone, meetings, and more.

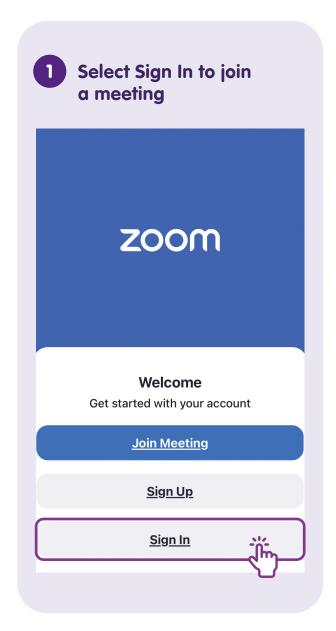
Manage Settings

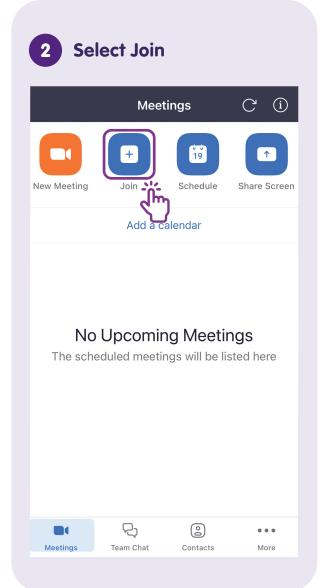


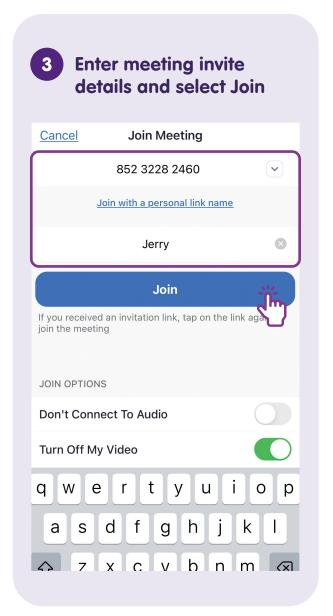




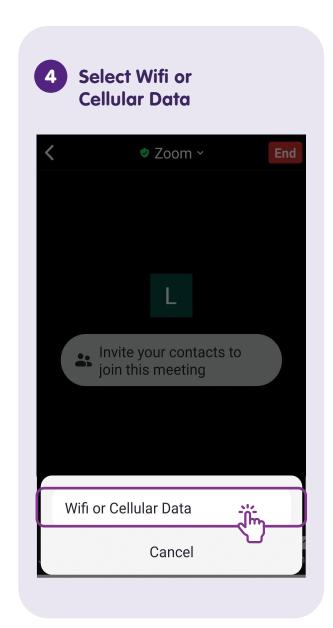
Sign in to Join a Meeting

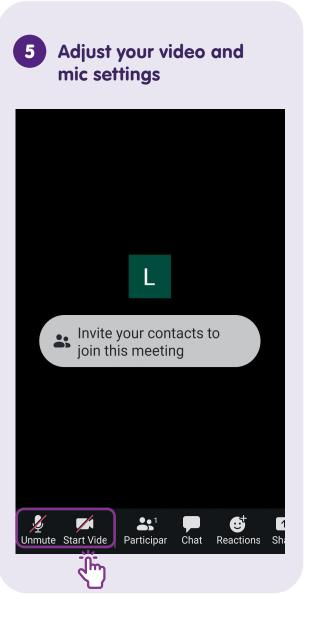






Sign in to Join a Meeting





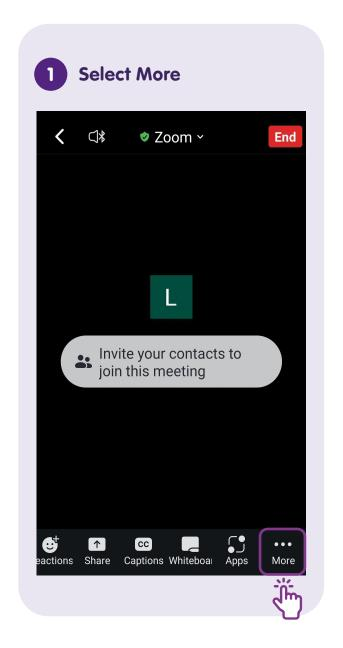
Tap on the Mic icon to mute or unmute the mic

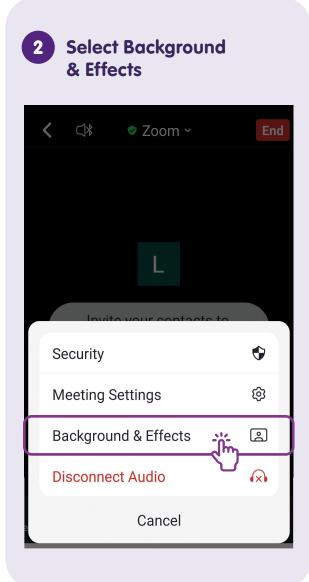
- Mute Participants cannot hear you
- Unmute Participants can hear you

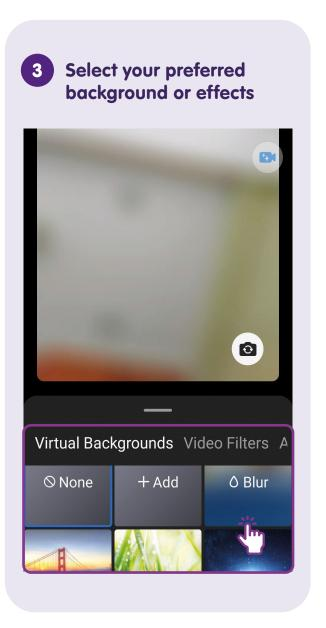
Tap on the Video icon to show or hide video

- Show video Participants can see you
- Hide video Participants cannot see you

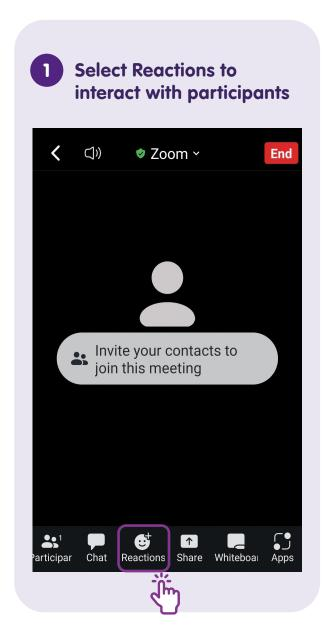
Adjust Video Background and Effects

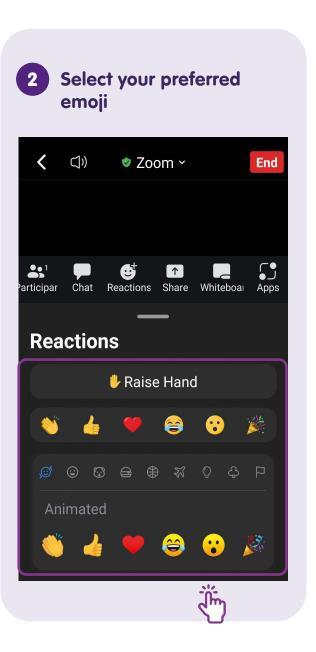




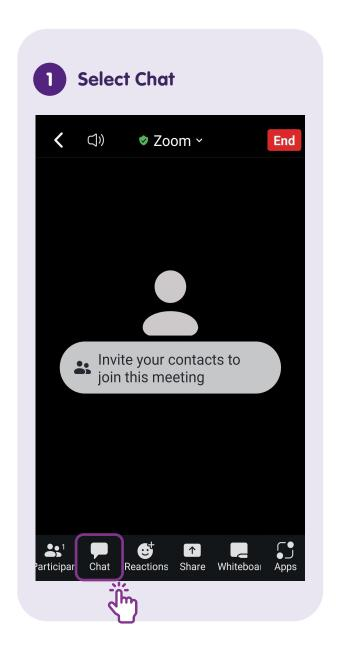


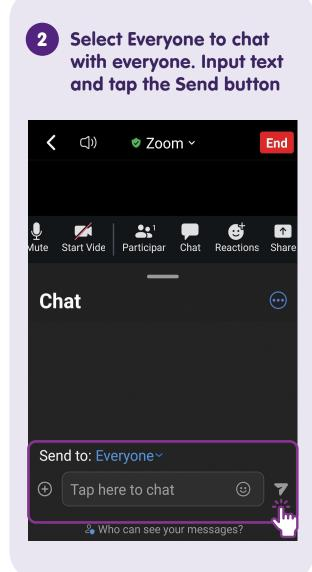
Interactions during the Meeting

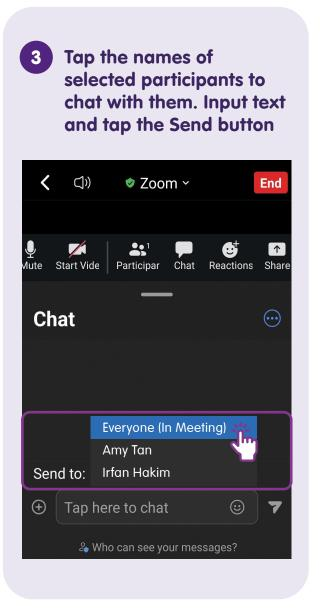




Chat with Individual and Group Participants during the Meeting

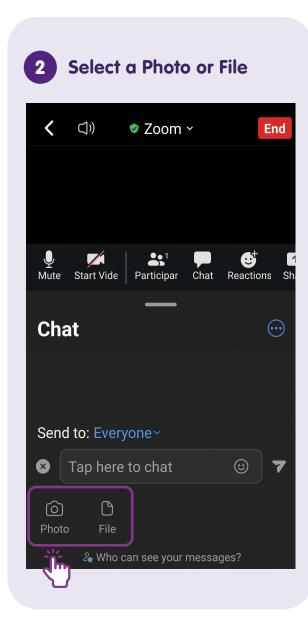


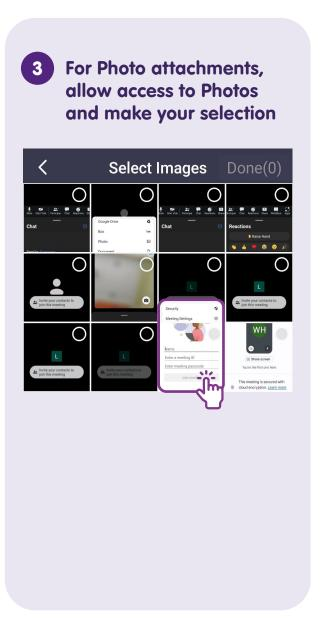




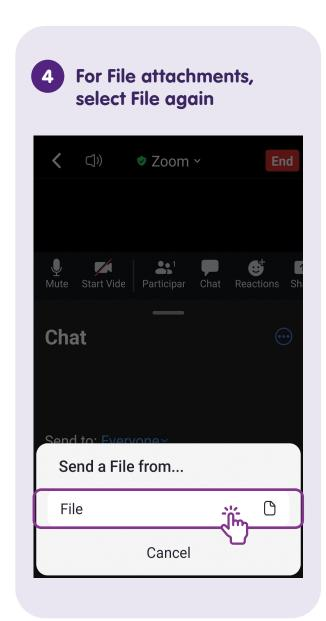
Share Attachment in the Chat

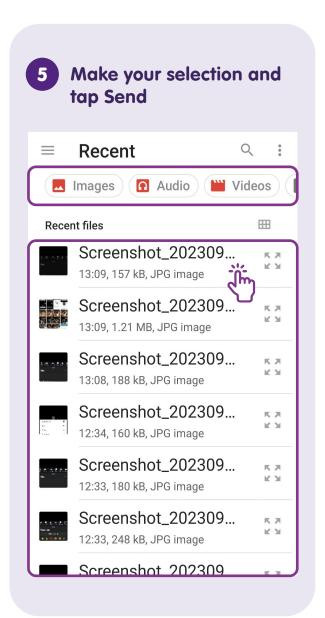
Select the recipient of your attachment and tap the + icon (Ĉ Zoom <</p> End Start Vide Participar Chat Reactions Share Chat Send to: Everyone~ Tap here to chat & Who can see your messages?





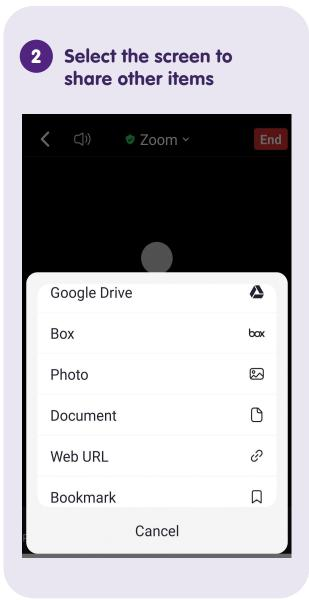
Share Attachment in the Chat

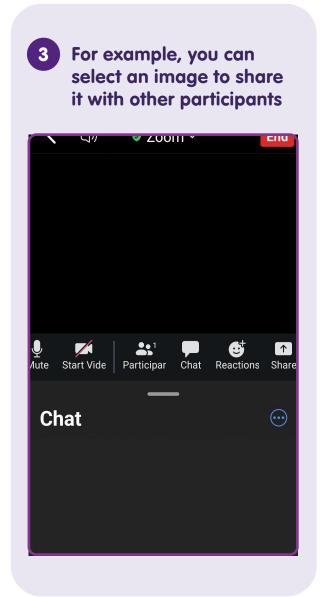




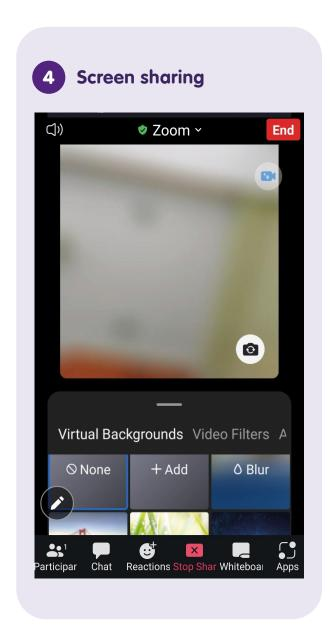
Share Screen

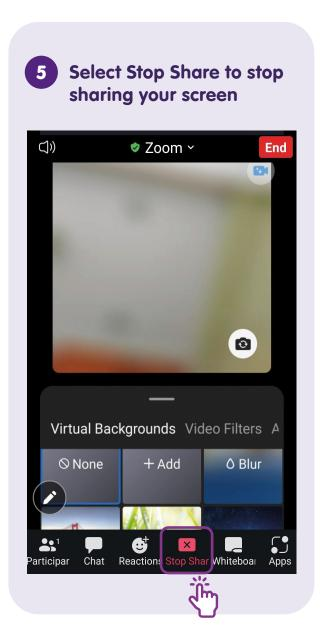
Select Share to let other participants see your screen (1) Zoom <</p> End Invite your contacts to join this meeting Participar Chat Reactions Share Whiteboa Apps



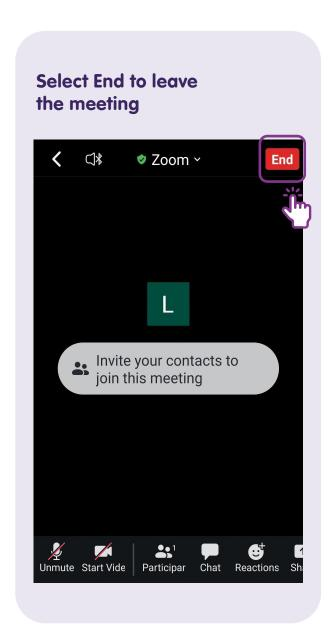


Share Screen





End the Meeting



For more information and to find your nearest SG Digital community hubs:

IMDA Contact Centre

+65 6377 3800 info@imda.gov.sg

© 2023 Info-communications Media Development Authority. All rights reserved.

No part of this resource may be used or copied without explicit consent from IMDA.

Materials used in connection with this guide may also be subject to copyright protection.

These are not limited to: documents, slides, images, audio, and video. Unauthorized retention, duplication, distribution, or modification of copyrighted materials is strictly prohibited.